

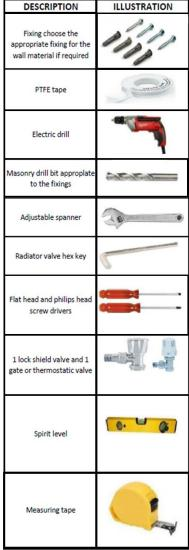
LEFT CLIPS X 2


END PLUG x 1

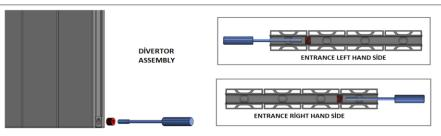
WASHERS x 4

AİR VENT x 1

GASKETS x 4







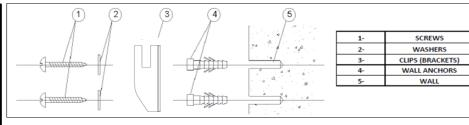
WALL ANCHORS x 4

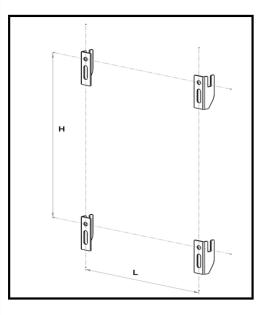
ALLEN KEY

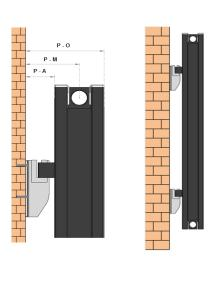
RIGHT CLIEPS X 2

FIXING SCREWS x 4

DİVERTOR







NAMES	TUBE QTY	Α	В	С	P-A	P-M	P-O	н	L
MODEL - 002 - DOUBLE	3	1800	305	1.772	35	65	95	1600	183
MODEL - 002 -DOUBLE	4	1800	407	1.772	35	65	95	1600	285
MODEL - 002 -DOUBLE	5	1800	510	1.772	35	65	95	1600	183
MODEL - 002 -DOUBLE	6	1800	612	1.772	35	65	95	1600	285
MODEL - 002 -DOUBLE	3	1200	305	1.172	35	65	95	1000	183
MODEL - 002 -DOUBLE	4	1200	407	1.172	35	65	95	1000	285
MODEL - 002 - DOUBLE	5	1200	510	1.172	35	65	95	1000	183
MODEL - 002 -DOUBLE	6	1200	612	1.172	35	65	95	1000	285
MODEL - 002 -DOUBLE	4	600	407	572	35	65	95	400	285
MODEL - 002 - DOUBLE	6	600	612	572	35	65	95	400	285
MODEL - 002 - DOUBLE	8	600	817	572	35	65	95	400	490
MODEL - 002 -DOUBLE	10	600	1022	572	35	65	95	400	695
MODEL - 002 -DOUBLE	12	600	1227	572	35	65	95	400	900
MODEL - 002 -DOUBLE	14	600	1432	572	35	65	95	400	1105