## Technical: wiring accessories

### **Lisse Screwless Deco**

Plate switches



#### Description

A high quality range of plate switches designed for both residential and commercial installations. This family of products benefits from all of the design features of the Lisse Screwless Deco range such as time and space saving solutions, as well as a comprehensive array of installation-friendly aspects.

Fully manufactured in accordance with latest British & International Standards and third party certified.

#### Features & benefits

- Large plate footprint provides extra strength and reduces the need for additional decorating.
- Ergonomic design with consistent plate profiles throughout the range, allowing accessories to be mounted adjacently.
- 7mm raised edge offers easy installation for new buildings and retrofits.
- Minimum back projection frees up space in the back box for cabling.
- One and two gang spacers available for added installation depth.
- Backed out and captive screw terminals to allow for positive drive and speed of installation.
- · Printed terminals for easier identification.
- Cable markings on all products with a moulded template to check the stripped wire length.

- Secured fixing screws to limit the risk of loss.
- Light grey back moulding colour for easier terminal identification.
- Square caged terminals with generous cable capacity.

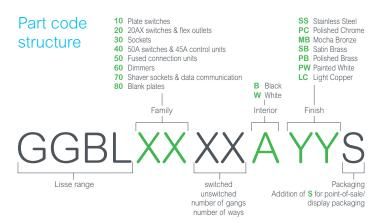
Technical specifications	
Voltage rating:	240V
Current rating:	16AX
Terminal capacity: (no. of cores to each terminal hole)	1.0mm <sup>2</sup> 5 1.5mm <sup>2</sup> 3 2.5mm <sup>2</sup> 1
Dimensions:	87 x 87mm (1-3 gang) 87 x 148.5mm (4 gang)
Operating temperature:	Ambient temperatures not normally exceeding 25°C but occasionally reaching 35°C
Mounting box depth:	16mm (1-2 gang) 25mm (3-4 gang)
Fixing screws:	M3.5 x 18mm



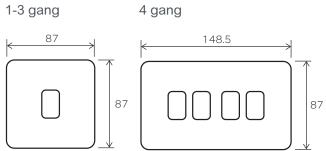
# Technical: wiring accessories

### **Lisse Screwless Deco**

Plate switches



### **Dimensions**



### Range

Plate switches	
GGBL1014AYY(S)	Control switch - 1 gang intermediate - 10AX
GGBL1012AYY(S)	Plate switch - 1 gang 2 way - 10AX
GGBL1022AYY(S)	Plate switch - 2 gang 2 way - 10AX
GGBL1032AYY(S)	Plate switch - 3 gang 2 way - 10AX
GGBL1042AYY(S)	Plate switch - 4 gang 2 way - 10AX
GGBL1012RAYYS	Retractive switch - 1 gang 2 way - 10A

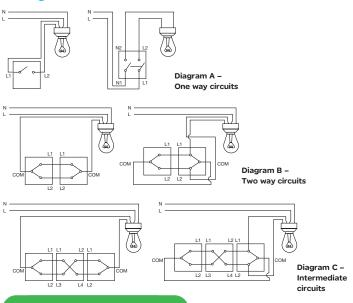
Steel mounting boxes		
SB161	1 gang 16mm deep	
SB252	2 gang 25mm deep	
SB352	2 gang 35mm deep	

# Configuration, packaging type and stock availability

Finishes	Inserts	Packaging option	Stock availability
Stainless Steel (SS)	White	Standard box	MTS
	vviiite	Shelf ready box & display packaged	MTS
	Black	Standard box	MTS
	DIACK	Shelf ready box & display packaged	MTS
Polished Chrome (PC)	White	Standard box	MTS
	vviiite	Shelf ready box & display packaged	MTS
	Black	Standard box	MTS
	DIACK	-	_
Satin Brass (SB)	White	Standard box	MTO
	vviille	_	_
	Black	Standard box	MTS
	DIACK	Shelf ready box & display packaged	MTS
Mocha Bronze (MB)	White	_	_
	vviiite	_	_
	Black	Standard box	MTS
	Diack	Shelf ready box & display packaged	MTS
Painted White (PW)	White	Standard box	MTO
	vviiite	_	_
	Black	_	_
	DIACK	_	-
Brass (PB)	White	Standard box	MTO
	vviiite	_	_
	Black	Standard box	MTO
	ыаск	-	_
Light Copper (LC)	White	Standard box	MTO
	wille	-	_
	Plack	_	_
	Black	_	_

MTO = made to order MTS = made to stock

### Wiring circuits





schneider-electric co ul