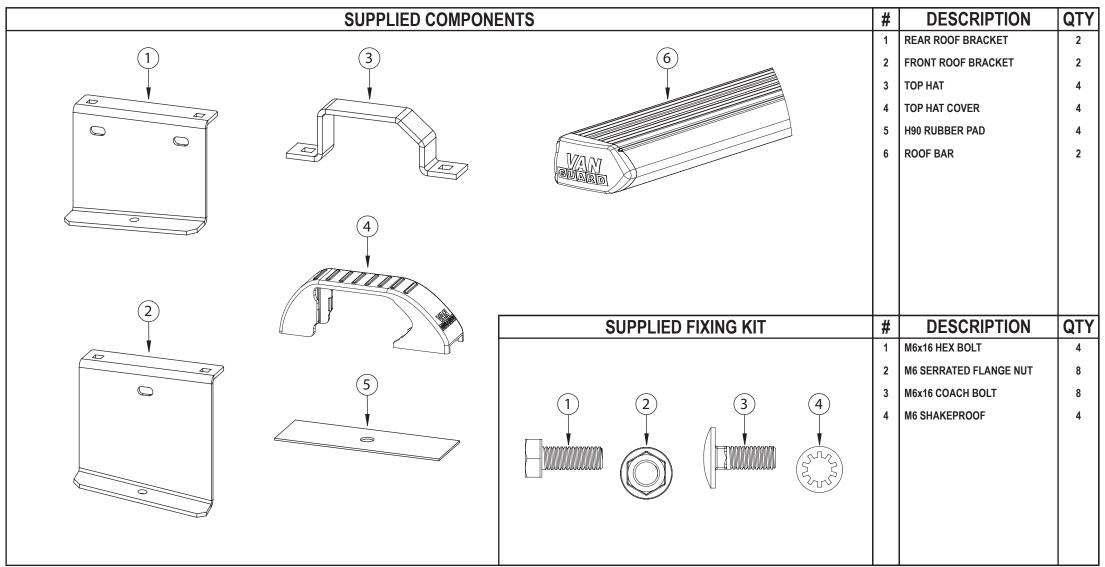
# VG270-2 2 Heavy duty aluminium roof bars - Citroen Nemo / Peugeot Bipper / Fiat Fiorino



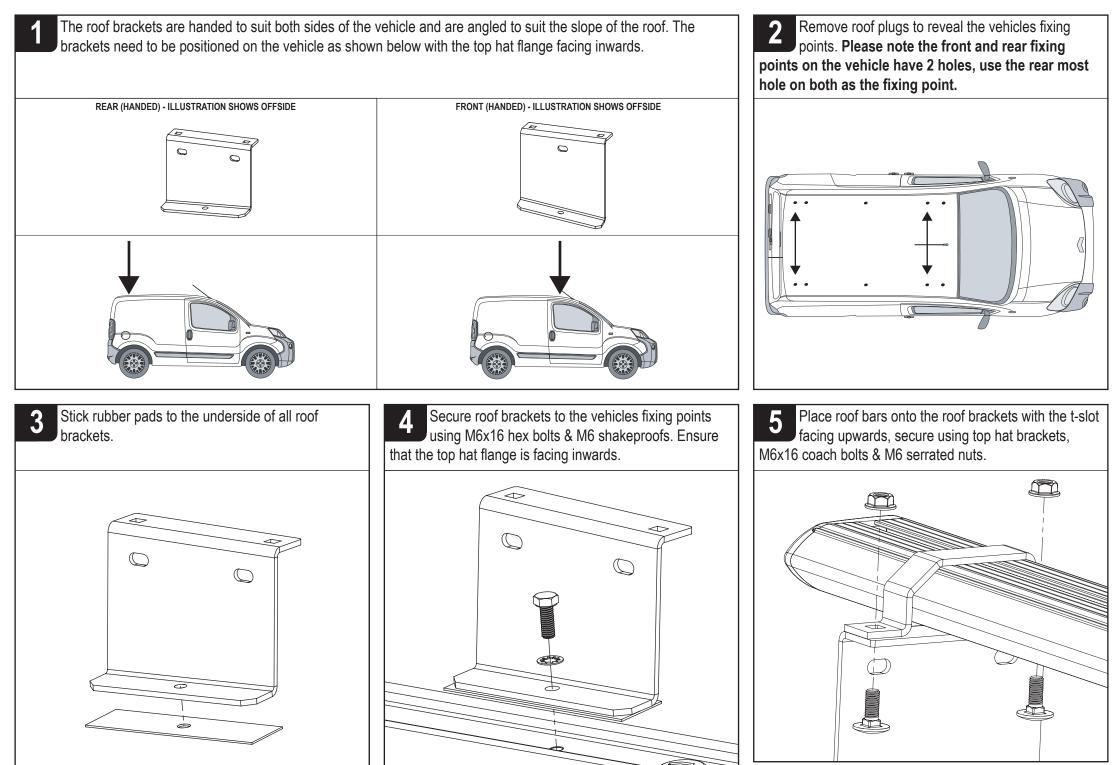


## TOOLS REQUIRED: 10mm SPANNER / RATCHET

This FITTING INSTRUCTION is the property of VAN GUARD ACCESSORIES LTD. and must not be used for manufacturing purposes, copied nor communicated in any way to third parties without written permission from VAN GUARD ACCESSORIES LTD. IN8088\_A - IW - 03/05/2013

Van Guard Accessories Ltd Fair Oak Close, Exeter Airport Business Park, Exeter, Devon, EX5 2UL www.van-guard.co.uk

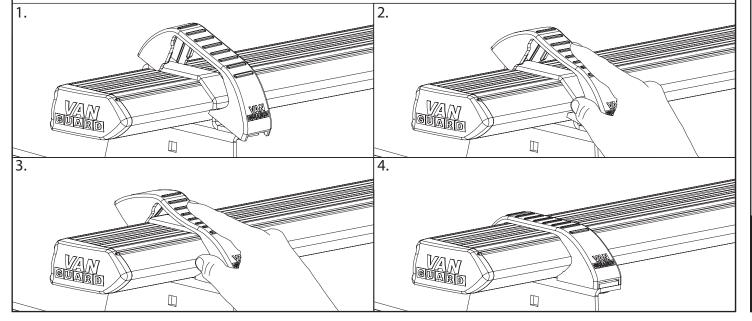
### VG270-2 - PAGE 1 OF 3



VG270-2 - PAGE 2 OF 3

6 Flex the top hat covers over the top hat brackets into position as shown below. Ensure that the covers click into the front and rear of the top hat brackets.

Once in position tighten all fixings to 8Nm. Periodically check all fixings.





### NOTES:

Maximum load is 55kg per bar. Please check that the vehicle manufacturers load bearing capacity for the roof is not exceeded. (Refer to the vehicle handbook) Periodically check all fixings. Retain these instructions for future reference.

# GUARD