TECHNICALDATASHEET

BRISTAN

SENTINELMONOBLOC SINK MIXER

ProductSpecification

Product Code: 80741 / 89101

Finishes: Chrome / Brushed Nickel

Product Type: Traditional

Construction: Body is of brass construction

and is designed to conform to BS EN 200

Valve Type: ¼ turn ½" ceramic disc valves

Supply: Suitable for all plumbing systems, ideally balanced

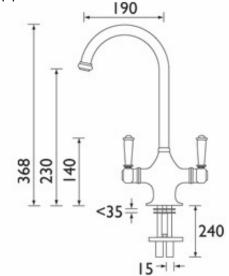
Inlet Connections: M12 x 15mm screw-in copper inlet pipes

Water Pressure: Min. 0.2 bar, Max. 8.0 bar



AdditionalInformation

- Dual flow
- Incorporates swivel spout
- Chrome plated to BS EN 248



Technical Advice: For further information please call 0844 7016273 or email customercare@bristan.com.

Guarantee: 5 years covering manufacturing faults. Special effect finishes are covered by

a 3-yearguarantee

Compliance/Approvals

WRAS: Pending

FlowRates (litres per minute)

System Pressure	0.5 bar	1 bar	2 bar	3 bar	5 bar
80741/89101 (Mixed)	12.37	17.65	25.16	31.87	41.14

Bristan, Birch Coppice Business Park, Dordon, Tamworth, B78 1SG Telephone: 0844 701 6274 Facsimile: 0844 701 6275 Web Site: www.bristan.com Email: enquire@bristan.com







AFTERCARE INSTRUCTIONS

Your fitting has a high quality finish and should be treated with care to preserve the visible surfaces. All surface finishes will wear if not cleaned correctly, the only safe way to clean your waste is to wipe with a soft damp cloth. Stains can be removed using washing up liquid. All bath cleaning powders and liquids will damage the surface of your fitting even the non-scratch cleaners.

GUARANTEE

All products are manufactured to the highest standards and a 5 year guarantee covers any defect in manufacture. As gold and special effect finishes are softer than chromium plate, special care must be taken when cleaning, a 3 year guarantee covers these finishes.

NOTE: The 5 year guarantee is invalidated if damaged by any waterborne debris.

In the interests of continuous product development Bristan reserve the right to alter specification as necessary

PRODUCT CODE: ST SNK C / ST SNK BN TELEPHONE HELP LINE: 0844 701 6273

Bristan Group Ltd Birch Coppice Business Park Dordon Tamworth Staffordshire B78 1SG U.K. A Masco Company

Web Site: www.bristan.com Telephone: 0844 701 6274 Facsimile: 0844 701 6275 Email: enquire@bristan.com

(FI ST SNK) (D2) (ST)



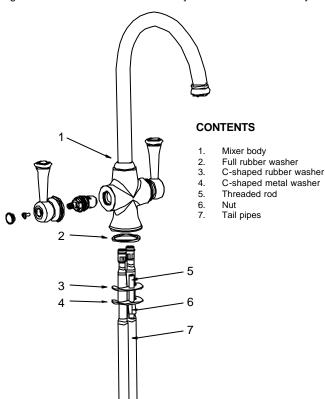
Sentinel Dual Flow Sink Mixer

Fitting Instructions & Contents List

Please keep these instructions for future reference and request of replacement parts.

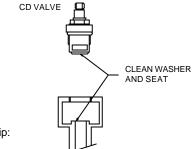
WATER PRESSURE

This mixer is suitable for use at pressures of 0.2 bar or more. For optimum use both the hot and cold supplies should be reasonably balanced. This mixer should be installed in compliance with Water Regulations. For further details contact your Local Water Authority.



INSTALLATION

- 1. Identify all components and check for completeness, particularly before arranging fitting.
- 2. Fit the mixer (1) to the sink using the 'C' plate fixing kit. The full rubber washer (2) goes between the fitting and the sink, and the 'C' shaped rubber (3) and metal washers (4) on the underside of the sink, to be secured by the threaded rod (5) and nut (6).
- 3. Fit the tail pipes (7) to the fitting and connect the hot and cold supplies.
- 4. Fully open both valves, letting it run for a few minutes to check all joints and connections for leaks.
- 5. See over the page for aftercare instructions.



MAINTENANCE

If the fitting begins to drip:

- 1. Turn off the water supply.
- 2. Remove handle cap and unscrew handle screw and remove handle.
- 3. Carefully clean seating, rubber washer and ceramic disc.
- 4. Replace valve and handle, then turn on the water supply.
- 5. Contact our helpline if problem persists.

Please Note:

In the unlikely event you find a part missing please contact our Customer Service Help line on 0844 701 6273 or email enquire@bristan.com for immediate dispatch of part.